



BUY - SELL - REPAIR - CALIBRATE sales@simbol.ca 1-866-396-6248

Simbol Test Systems is the one-stop shop for all your fiber optic test equipment and measurement needs. As we are exclusively focused on e-commerce and international distribution of photonic products since 2000, our customers rely on the AssetRelay catalog to find our stock listings of thousands of used and refurbished popular test equipment. They know they can get repair, customization and calibration services from our laboratory for their own fiber optic instruments from all renowned brand manufacturers.

If you wish to buy or sell an AQ6317, visit our catalog <u>here</u> to see our current stock with actual photos; our refurbished units with floppy drives replaced by USB, new bezel, new side bumpers and other upgrades look quite good!

Ando AQ6317 Optical Spectrum Analyzer (OSA) Calibration and Repair Services

With more than 20 years of expertise in repair of OSA, Tunable Lasers, Wavemeters and more, the quality of our services is renowned amongst the service centers community and highly appreciated by our partners and customers. We developed custom software allowing us to perform automatic calibration tests and write up to date results in the OSA calibration tables. Don't settle for a two-page summary assessment to trust that your OSA is operating on the full range; our report contains the complete table of all results, confirming it has **really** been tested.

Ando AQ6317 Optical Spectrum Analyzer (OSA) Repair and Calibration Services

The AQ6317 OSA goes through a premium calibration to ensure it meets or exceeds manufacturers published specifications. The equipment is shipped with a comprehensive 8-page calibration report including before-and-after data, a calibration sticker and its own dated calibration certificate. A report from other labs with less data points reflects a not completely calibrated unit.

Simbol Test Systems is the only North America independent lab with the capability of mechanically realigning Ando/Yokogawa monochromators as found in the AQ6317. If your unit does not pass calibration, we will quote a complete repair and get your OSA back to perfect working condition.

List of specifications calibrated

- Optical Alignment
- Wavelength Calibration with Internal Cell
- Wavelength Accuracy cal external source
- Wavelength Resolution Accuracy
- Wavelength Reproducibility
- Wavelength Linearity
- Level Accuracy

- Level Flatness
- Level Response
- Waveform Symmetry, Flatness and Ripple
- Stability (Wavelength and Power)
- Polarization Dependency
- Dynamic Range
- Power Linearity

Traceability: Instrumentation used during this calibration is traceable to N.I.S.T (National Institute of Standards and Technology) or C.N.R.C. (Canadian National Research Council.



Optical Spectrum Analyzer AQ6317

High-resolution optical spectrum analyzer for evaluating D-WDM systems and components.



High-resolution optical spectrum and D-WDM systems and components.

General

The AQ6317 is an advanced optical spectrum analyzer for a wide range of applications, including light source evaluation, measurement of loss wavelength characteristics in optical devices, and waveform analysis of WDM (Wavelength Division Multiplexing) systems.

Especially at 1550 nm band, the unit achieves high wavelength accuracy and wavelength linearity, and can evaluate optical devices for WDM. Analysis functions make operation and expandability simple.

The AQ6317 contains the latest of Ando's technology for optical spectrum analyzers. A reference equipment for the next generation.

Features

● 50 GHz WDM-Signals

High-resolution measurement in a wide 50 GHz spectrum dynamic range.

Versatile analysis functions

Analysis functions for WDM and other optical devices (LD, LED, FBG, etc.)

High wavelength accuracy

Provides ± 0.05 nm wavelength accuracy in the 1550 nm band, with ± 0.01 nm wavelength linearity, making it especially useful for high-precision loss wavelength characteristic and other evaluation of WDM devices. The wavelength scale indicates both in air and in vacuum.

Synchronous sweep

In conjunction with a AQ4320 Tunable Laser Source, much higher wavelength resolution/wide dynamic range can be achieved by high-speed synchronous sweep.

High wavelength resolution

Achieves wavelength resolution of 0.015 nm

High sensitivity over a wide band

Covers from 600 nm to 1750 nm and high sensitivity allow measurement of light at down to -90 dBm.

Low polarization dependancy

Measurements such as gain of optical amplifier can be proceeded accurately because polarization dependency is suppressed as low as ±0.05 dB.

High-level accuracy

Accurate within a ±0.3 dB.

● High power measurement: Max. +20 dBm (100 mW)

Even high-power output from an optical amplifier can be measured directly without an optical attenuator.

- 9.4-inch color LCD
- Pulsed light can be measured
- Three individual trace memories



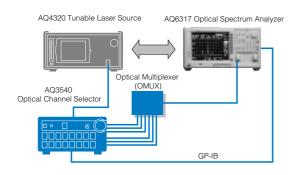
lyzer for evaluating

Applications

Optical Multiplexer evaluation

In conjunction with the AQ4320 Tunable Laser Source, the AQ6317 can achieve high wavelength resolution/wide dynamic range with high-speed synchronous sweep function, and result insertion loss, passed central wavelength and linearity as evaluation parameter of optical MUX/DEMUX.

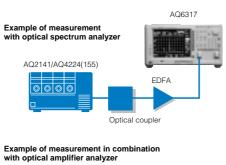
Configuration example for measurement with synchronous sweep function

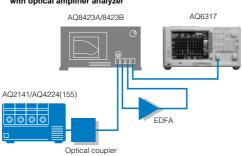


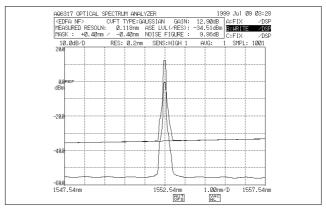
Measures transmission characteristics of 16-channel AWG and displays results on AQ6317's screen.

Optical fiber amplifier (EDFA) evaluation

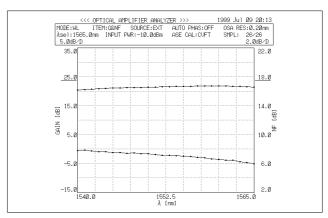
The ASE interpolation method is used to measure gain and NF, key parameters for optical fiber evaluation. In conjunction with the AQ8423A/8423B optical amplifier analyzer, the system can accurately measure gain and NF with the pulse method, which is optimum for evaluation of WDM optical fiber amplifiers.







Measurement example using EDFA analysis function (Measurement result on AQ6317's screen)



Measurement example of wavelength dependency of gain/NF of EDFA (Measurement result on AQ8423B's screen)

Specifications

Applicable fibers		SM, GI (50/125 μm)
Measurement wavelength range 1)		600 to 1750 nm
Wavelength ac	curacy 1, 3)	±0.05 nm (1510 to 1580 nm, after calibration
		with built-in reference light source)
		±0.5 nm (600 to 1750 nm)
Wavelength linearity 1.3)		±0.01 nm
		(1510 to 1580 nm, resolution setting: 0.01 nm)
Wavelength repeatability 1, 3)		±0.005 nm (1 min.)
Wavelength re	solution 1, 3)	Max. resolution: 0.015 nm or better
		(1510 to 1580 nm, resolution setting: 0.01 nm)
		Resolution setting: 0.01, 0.02, 0.05, 0.1, 0.2,
D 1 ::	1.2)	0.5, 1.0, 2.0 nm
Resolution accuracy 1,3)		±5 %: (1300 to 1650 nm, resolution: 0.05 nm
N4	January 200	or more, resolution correction: ON)
Measurement	level range 2.39	-90 to +20 dBm (1200 to 1650 nm, sensitivity: HIGH3)
		-80 to +20 dBm (600 to 1200 nm, sensitivity: HIGH3)
1 1 2 2		-60 to +20 dBm (600 to 1750 nm, sensitivity: HIGH3) ±0.3 dB (1310/1550 nm, input: -30 dBm,
Level accuracy 2, 3)		sensitivity: HIGH 1-3)
Level linearity 2,3)		±0.05 dB (Input: +10 to -50 dBm,
Lever intearity		sensitivity: HIGH 1-3)
Level flatness ^{2,3)}		±0.1 dB (1510 to 1580 nm)
Polarization dependency ^{2,3)}		±0.05 dB (1550 nm), ±0.05 dB typ.(1310 nm)
Dynamic range 3)		60 dB (1523 nm, peak: ±0.2 nm,
Dynamic range		resolution: 0.01 nm)
		70 dB (1523 nm, peak: ±0.4 nm,
		resolution: 0.01 nm)
Sweep time		Approx. 500msec. (Span: 100 nm or less,
· ·		sensitivity: NORMAL HOLD, ave.: 1,
		501 samples, resolution correction: OFF)
Function	Automatic	Program function (20 programs, 200 steps),
	measurement	Long-term measurement function
	Setting of	Span setting: 0 to 1200 nm
	measuring	Measuring sensitivity setting: NORMAL
	conditions	HOLD/AUTO, HIGH 1/2/3
		Number of averaging setting: 1 to 1000 times
		Sample number setting: 11 to 20001, AUTO
		Automatic setting function of measuring
		conditions Sweep-between-marker function
		Onm sweep function
		Pulse light measurement function
		Air/vacuum wavelength measurement
		function
		TLS synchronized measurement function
	Trace display	Level scale setting: 0.1 to 10 dB/div, linear
		Simultaneous display of 3 independent traces
		Max./Min. hold display
		Roll averaging display
		Calculation-between-traces display
		Normalized display

Function Trace display Split display Split display Power density display, % display, dB/km display Frequency display of horizontal axis scale WDM waveform analysis (Wavelength/ Level/SNR list display) Optical fiber amplifiers analysis (GAIN/NF), PMD analysis DFB-LD analysis, FP-LD analysis, LED analysis, SMSR analysis Peak search, bottom search, spectral width search, notch width search Delta marker (max. 100), line marker (analysis range specification) Graph display of long-term measurement results Others Self-wavelength calibration function (using built-in reference light source) Wavelength/Level compensation function, label function, help function Memory Built-in FDD 3.5-inch 2HD File format Trace file, program file, measuring conditions file Text file (trace, analysis data, etc.) Graphics file (BMP, TIFF) Internal memory 32 traces, 20 programs Data output Printer Built-in high speed printer Remote control GP-IB (2 ports) TLS control interfaces (TTL) Sample enable input (TTL) Sample rigger input (TTL) Sample rigger input (TTL) Analog output (0 to 5V) Video output (VGA) Display 9.4-inch color LCD (Resolution: 640 x 480 dots) Optical connector FC (Standard) Power requirements AC 100 to 120/200 to 240 V, 50/60 Hz, approx. 200 VA Environmental conditions Approx. 425(W) x 222(H) x 450(D) mm Approx. 30 kg	Function	Tropo displant	Curve-fit display
Split display Power density display, % display, dB/km display Frequency display of horizontal axis scale WDM waveform analysis (Wavelength/ Level/SNR list display) Optical fiber amplifiers analysis (GAIN/NF), PMD analysis DFB-LD analysis, FP-LD analysis, LED analysis, SMSR analysis Peak search, bottom search, spectral width search, notch width search Delta marker (max. 100), line marker (analysis range specification) Graph display of long-term measurement results Others Self-wavelength calibration function (using built-in reference light source) Wavelength/Level compensation function, label function, help function Memory Built-in FDD 3.5-inch 2HD File format Trace file, program file, measuring conditions file Text file (trace, analysis data, etc.) Graphics file (BMP, TIFF) Internal memory 32 traces, 20 programs Data output Printer Built-in high speed printer Interface Remote control GP-IB (2 ports) TLS control interfaces (TTL) Others Sweep trigger input (TTL) Sample enable input (TTL) Sample pringer input (TTL) Sample pringer input (TTL) Sample rigger input (TTL) Analog output (0 to 5V) Video output (VGA) Display 9.4-inch color LCD (Resolution: 640 x 480 dots) Optical connector FC (Standard) Power requirements AC 100 to 120/200 to 240 V, 50/60 Hz, approx. 200 VA Environmental conditions Operating temperature: 5 to +40 °C Storage temperature: -10 to +50 °C Humidity: 80 %RH or less (No condensation) Dimensions and mass Approx. 425(W) x 222(H) x 450(D) mm	Function	Trace display	
Power density display, % display, dB/km display Frequency display of horizontal axis scale Data analysis Data analysis Data analysis Dotical fiber amplifiers analysis (Galln/NF), PMD analysis DFB-LD analysis, FP-LD analysis, LED analysis, SMSR analysis Peak search, bottom search, spectral width search, notch width search Delta marker (max. 100), line marker (analysis range specification) Graph display of long-term measurement results Others Self-wavelength calibration function (using built-in reference light source) Wavelength/Level compensation function, label function, help function Internal memory Built-in FDD 3.5-inch 2HD File format Trace file, program file, measuring conditions file Text file (trace, analysis data, etc.) Graphics file (BMP, TIFF) Internal memory 32 traces, 20 programs Data output Printer Built-in high speed printer Interface Remote control GP-IB (2 ports) TLS control interfaces (TTL) Others Sweep trigger input (TTL) Sample enable input (TTL) Sample rigger input (TTL) Analog output (0 to 5V) Video output (VGA) Display 9.4-inch color LCD (Resolution: 640 x 480 dots) Optical connector FC (Standard) Power requirements AC 100 to 120/200 to 240 V, 50/60 Hz, approx. 200 VA Environmental conditions Operating temperature: 5 to +40 °C Storage temperature: 5 to +50 °C Humidity: 80 %RH or less (No condensation) Dimensions and mass Approx. 425(W) x 222(H) x 450(D) mm			The state of the s
Data analysis Data analysis WDM waveform analysis (Wavelength/ Level/SNR list display) Optical fiber amplifiers analysis (GAIN/NF), PMD analysis DFB-LD analysis, FP-LD analysis, LED analysis, SMSR analysis Peak search, bottom search, spectral width search, notch width search Delta marker (max. 100), line marker (analysis range specification) Graph display of long-term measurement results Others Self-wavelength calibration function (using built-in reference light source) Wavelength/Level compensation function, label function, help function S-sinch 2HD File format Trace file, program file, measuring conditions file Text file (trace, analysis data, etc.) Graphics file (BMP, TIFF) Internal memory 32 traces, 20 programs Data output Printer Built-in high speed printer Built-in high speed printer Interface Remote control GP-IB (2 ports) TLS control interfaces (TTL) Others Sweep trigger input (TTL) Sample trigger input (TTL) Sample trigger input (TTL) Analog output (0 to 5V) Video output (VGA) 9.4-inch color LCD ((Resolution: 640 x 480 dots) Power requirements AC 100 to 120/200 to 240 V, 50/60 Hz, approx. 200 VA Environmental conditions Operating temperature: 5 to +40 °C Storage temperature: -10 to +50 °C Humidity: 80 %RH or less (No condensation) Dimensions and mass Approx. 425(W) x 222(H) x 450(D) mm			
Prequency display of horizontal axis scale			
Data analysis Data analysis WDM waveform analysis (Wavelength/ Level/SNR list display)			
Level/SNR list display) Optical fiber amplifiers analysis (GAIN/NF), PMD analysis DFB-LD analysis, FP-LD analysis, LED analysis, SMSR analysis Peak search, bottom search, spectral width search, notch width search Delta marker (max. 100), line marker (analysis range specification) Graph display of long-term measurement results Others Self-wavelength calibration function (using built-in reference light source) Wavelength/Level compensation function, label function, help function Memory Built-in FDD Trace file, program file, measuring conditions file Text file (trace, analysis data, etc.) Graphics file (BMP, TIFF) Internal memory 32 traces, 20 programs Data output Printer Built-in high speed printer Remote control GP-IB (2 ports) TLS control interfaces (TTL) Others Sweep trigger input (TTL) Sample enable input (TTL) Sample trigger input (TTL) Sample trigger input (TTL) Analog output (0 to 5V) Video output (VGA) 9.4-inch color LCD (Resolution: 640 x 480 dots) Optical connector FC (Standard) Power requirements AC 100 to 120/200 to 240 V, 50/60 Hz, approx. 200 VA Environmental conditions Operating temperature: 5 to +40 °C Storage temperature: -10 to +50 °C Humidity: 80 %RH or less (No condensation) Dimensions and mass Approx. 425(W) x 222(H) x 450(D) mm			Frequency display of horizontal axis scale
Optical fiber amplifiers analysis (GAIN/NF), PMD analysis DFB-LD analysis, FP-LD analysis, LED analysis, SMSR analysis Peak search, bottom search, spectral width search, notch width search Delta marker (max. 100), line marker (analysis range specification) Graph display of long-term measurement results Others Self-wavelength calibration function (using built-in reference light source) Wavelength/Level compensation function, label function, help function Memory Built-in FDD 3.5-inch 2HD File format Trace file, program file, measuring conditions file Text file (trace, analysis data, etc.) Graphics file (BMP, TIFF) Internal memory 32 traces, 20 programs Data output Printer Built-in high speed printer Remote control GP-IB (2 ports) TLS control interfaces (TTL) Others Sweep trigger input (TTL) Sample enable input (TTL) Sample trigger input (TTL) Analog output (0 to 5V) Video output (VGA) Display 9.4-inch color LCD (Resolution: 640 x 480 dots) Optical connector FC (Standard) Power requirements AC 100 to 120/200 to 240 V, 50/60 Hz, approx. 200 VA Environmental conditions Optically to 450 °C Humidity: 80 %RH or less (No condensation) Dimensions and mass Approx. 425(W) x 222(H) x 450(D) mm		Data analysis	
PMD analysis DFB-LD analysis, FP-LD analysis, LED analysis, SMSR analysis Peak search, bottom search, spectral width search, notch width search Delta marker (max. 100), line marker (analysis range specification) Graph display of long-term measurement results Others Self-wavelength calibration function (using built-in reference light source) Wavelength/Level compensation function, label function, help function Memory Built-in FDD 3.5-inch 2HD File format Trace file, program file, measuring conditions file Text file (trace, analysis data, etc.) Graphics file (BMP, TIFF) Internal memory 32 traces, 20 programs Data output Printer Built-in high speed printer Interface Remote control GP-IB (2 ports) TLS control interfaces (TTL) Others Sweep trigger input (TTL) Sample enable input (TTL) Sample trigger input (TTL) Analog output (VGA) Display 9.4-inch color LCD (Resolution: 640 x 480 dots) Optical connector FC (Standard) Power requirements AC 100 to 120/200 to 240 V, 50/60 Hz, approx. 200 VA Environmental conditions Operating temperature: 5 to +40 °C Storage temperature: -10 to +50 °C Humidity: 80 %RH or less (No condensation) Dimensions and mass Approx. 425(W) x 222(H) x 450(D) mm			
DFB-LD analysis, FP-LD analysis, LED analysis, SMSR analysis Peak search, bottom search, spectral width search, notch width search Delta marker (max. 100), line marker (analysis range specification) Graph display of long-term measurement results Others Self-wavelength calibration function (using built-in reference light source) Wavelength/Level compensation function, label function, help function Memory Built-in FDD File format Trace file, program file, measuring conditions file Text file (trace, analysis data, etc.) Graphics file (BMP, TIFF) Internal memory Data output Printer Built-in high speed printer Remote control GP-IB (2 ports) TLS control interfaces (TTL) Others Sweep trigger input (TTL) Sample enable input (TTL) Sample trigger input (TTL) Analog output (0 to 5V) Video output (VGA) Display 9.4-inch color LCD (Resolution: 640 x 480 dots) Optical connector FC (Standard) Power requirements AC 100 to 120/200 to 240 V, 50/60 Hz, approx. 200 VA Environmental conditions Operating temperature: 5 to +40 °C Storage temperature: -10 to +50 °C Humidity: 80 %RH or less (No condensation) Dimensions and mass Approx. 425(W) x 222(H) x 450(D) mm			Optical fiber amplifiers analysis (GAIN/NF),
analysis, SMSR analysis Peak search, bottom search, spectral width search, notch width search Delta marker (max. 100), line marker (analysis range specification) Graph display of long-term measurement results Others Self-wavelength calibration function (using built-in reference light source) Wavelength/Level compensation function, label function, help function Memory Built-in FDD 3.5-inch 2HD File format Trace file, program file, measuring conditions file Text file (trace, analysis data, etc.) Graphics file (BMP, TIFF) Internal memory 32 traces, 20 programs Data output Printer Built-in high speed printer Remote control GP-IB (2 ports) TLS control interfaces (TTL) Others Sweep trigger input (TTL) Sample enable input (TTL) Sample enable input (TTL) Analog output (0 to 5V) Video output (VGA) Display 9.4-inch color LCD (Resolution: 640 x 480 dots) Optical connector FC (Standard) Power requirements AC 100 to 120/200 to 240 V, 50/60 Hz, approx. 200 VA Environmental conditions Operating temperature: 5 to +40 °C Storage temperature: -10 to +50 °C Humidity: 80 %RH or less (No condensation) Dimensions and mass Approx. 425(W) x 222(H) x 450(D) mm			PMD analysis
Peak search, bottom search, spectral width search, notch width search Delta marker (max. 100), line marker (analysis range specification) Graph display of long-term measurement results Others Others Self-wavelength calibration function (using built-in reference light source) Wavelength/Level compensation function, label function, help function Memory Built-in FDD 3.5-inch 2HD File format Trace file, program file, measuring conditions file Text file (trace, analysis data, etc.) Graphics file (BMP, TIFF) Internal memory Data output Printer Built-in high speed printer Remote control GP-IB (2 ports) TLS control interfaces (TTL) Others Sweep trigger input (TTL) Sample enable input (TTL) Sample trigger input (TTL) Sample trigger input (VGA) Display 9.4-inch color LCD (Resolution: 640 x 480 dots) Optical connector FC (Standard) Power requirements AC 100 to 120/200 to 240 V, 50/60 Hz, approx. 200 VA Environmental conditions Operating temperature: 5 to +40 °C Storage temperature: -10 to +50 °C Humidity: 80 %RH or less (No condensation) Dimensions and mass Approx. 425(W) x 222(H) x 450(D) mm			
width search, notch width search Delta marker (max. 100), line marker (analysis range specification) Graph display of long-term measurement results Others Self-wavelength calibration function (using built-in reference light source) Wavelength/Level compensation function, label function, help function Memory Built-in FDD 3.5-inch 2HD File format Trace file, program file, measuring conditions file Text file (trace, analysis data, etc.) Graphics file (BMP, TIFF) Internal memory 32 traces, 20 programs Data output Printer Remote control GP-IB (2 ports) TLS control interfaces (TTL) Others Sweep trigger input (TTL) Sample enable input (TTL) Sample trigger input (TTL) Analog output (0 to 5V) Video output (VGA) Display 9.4-inch color LCD (Resolution: 640 x 480 dots) Optical connector FC (Standard) Power requirements AC 100 to 120/200 to 240 V, 50/60 Hz, approx. 200 VA Environmental conditions Operating temperature: 5 to +40 °C Storage temperature: -10 to +50 °C Humidity: 80 %RH or less (No condensation) Dimensions and mass Approx. 425(W) x 222(H) x 450(D) mm			analysis, SMSR analysis
Delta marker (max. 100), line marker (analysis range specification) Graph display of long-term measurement results Others Self-wavelength calibration function (using built-in reference light source) Wavelength/Level compensation function, label function, help function Memory Built-in FDD 3.5-inch 2HD File format Trace file, program file, measuring conditions file Text file (trace, analysis data, etc.) Graphics file (BMP, TIFF) Internal memory 32 traces, 20 programs Data output Printer Bemote control GP-IB (2 ports) TLS control interfaces (TTL) Others Sweep trigger input (TTL) Sample enable input (TTL) Sample trigger input (TTL) Sample trigger input (VGA) Display Optical connector FC (Standard) Power requirements AC 100 to 120/200 to 240 V, 50/60 Hz, approx. 200 VA Environmental conditions Operating temperature: 5 to +40 °C Storage temperature: -10 to +50 °C Humidity: 80 %RH or less (No condensation) Dimensions and mass Approx. 425(W) x 222(H) x 450(D) mm			Peak search, bottom search, spectral
(analysis range specification) Graph display of long-term measurement results Others Self-wavelength calibration function (using built-in reference light source) Wavelength/Level compensation function, label function, help function Memory Built-in FDD 3.5-inch 2HD File format Trace file, program file, measuring conditions file Text file (trace, analysis data, etc.) Graphics file (BMP, TIFF) Internal memory 32 traces, 20 programs Data output Printer Built-in high speed printer Remote control GP-IB (2 ports) TLS control interfaces (TTL) Others Sweep trigger input (TTL) Sample enable input (TTL) Sample trigger input (TTL) Analog output (0 to 5V) Video output (VGA) Display 9.4-inch color LCD (Resolution: 640 x 480 dots) Optical connector FC (Standard) Power requirements AC 100 to 120/200 to 240 V, 50/60 Hz, approx. 200 VA Environmental conditions Operating temperature: 5 to +40 °C Storage temperature: -10 to +50 °C Humidity: 80 %RH or less (No condensation) Dimensions and mass Approx. 425(W) x 222(H) x 450(D) mm			width search, notch width search
Graph display of long-term measurement results Others Self-wavelength calibration function (using built-in reference light source) Wavelength/Level compensation function, label function, help function Memory Built-in FDD 3.5-inch 2HD File format Trace file, program file, measuring conditions file Text file (trace, analysis data, etc.) Graphics file (BMP, TIFF) Internal memory 32 traces, 20 programs Data output Printer Built-in high speed printer Interface Remote control GP-IB (2 ports) TLS control interfaces (TTL) Others Sweep trigger input (TTL) Sample enable input (TTL) Sample trigger input (TTL) Analog output (0 to 5V) Video output (VGA) Display 9.4-inch color LCD (Resolution: 640 x 480 dots) Optical connector FC (Standard) Power requirements AC 100 to 120/200 to 240 V, 50/60 Hz, approx. 200 VA Environmental conditions Operating temperature: 5 to +40 °C Storage temperature: -10 to +50 °C Humidity: 80 %RH or less (No condensation) Dimensions and mass Approx. 425(W) x 222(H) x 450(D) mm			Delta marker (max. 100), line marker
Graph display of long-term measurement results Others Self-wavelength calibration function (using built-in reference light source) Wavelength/Level compensation function, label function, help function Memory Built-in FDD 3.5-inch 2HD File format Trace file, program file, measuring conditions file Text file (trace, analysis data, etc.) Graphics file (BMP, TIFF) Internal memory 32 traces, 20 programs Data output Printer Built-in high speed printer Interface Remote control GP-IB (2 ports) TLS control interfaces (TTL) Others Sweep trigger input (TTL) Sample enable input (TTL) Sample trigger input (TTL) Analog output (0 to 5V) Video output (VGA) Display 9.4-inch color LCD (Resolution: 640 x 480 dots) Optical connector FC (Standard) Power requirements AC 100 to 120/200 to 240 V, 50/60 Hz, approx. 200 VA Environmental conditions Operating temperature: 5 to +40 °C Storage temperature: -10 to +50 °C Humidity: 80 %RH or less (No condensation) Dimensions and mass Approx. 425(W) x 222(H) x 450(D) mm			(analysis range specification)
results Others Self-wavelength calibration function (using built-in reference light source) Wavelength/Level compensation function, label function, help function 3.5-inch 2HD Trace file, program file, measuring conditions file Text file (trace, analysis data, etc.) Graphics file (BMP, TIFF) Internal memory 32 traces, 20 programs Others Built-in high speed printer Built-in high speed printer GP-IB (2 ports) TLS control interfaces (TTL) Sample enable input (TTL) Sample trigger input (TTL) Sample trigger input (TTL) Analog output (0 to 5V) Video output (VGA) 9.4-inch color LCD (Resolution: 640 x 480 dots) Optical connector FC (Standard) AC 100 to 120/200 to 240 V, 50/60 Hz, approx. 200 VA Environmental conditions Operating temperature: 5 to +40 °C Storage temperature: -10 to +50 °C Humidity: 80 %RH or less (No condensation) Dimensions and mass Approx. 425(W) x 222(H) x 450(D) mm			
built-in reference light source) Wavelength/Level compensation function, label function, help function Memory Built-in FDD 3.5-inch 2HD File format Trace file, program file, measuring conditions file Text file (trace, analysis data, etc.) Graphics file (BMP, TIFF) Internal memory 32 traces, 20 programs Data output Printer Built-in high speed printer GP-IB (2 ports) TLS control interfaces (TTL) Others Sweep trigger input (TTL) Sample enable input (TTL) Sample trigger input (TTL) Analog output (0 to 5V) Video output (VGA) Display 9.4-inch color LCD (Resolution: 640 x 480 dots) Optical connector FC (Standard) Power requirements AC 100 to 120/200 to 240 V, 50/60 Hz, approx. 200 VA Environmental conditions Operating temperature: 5 to +40 °C Storage temperature: -10 to +50 °C Humidity: 80 %RH or less (No condensation) Dimensions and mass Approx. 425(W) x 222(H) x 450(D) mm			
built-in reference light source) Wavelength/Level compensation function, label function, help function Memory Built-in FDD 3.5-inch 2HD File format Trace file, program file, measuring conditions file Text file (trace, analysis data, etc.) Graphics file (BMP, TIFF) Internal memory 32 traces, 20 programs Data output Printer Built-in high speed printer GP-IB (2 ports) TLS control interfaces (TTL) Others Sweep trigger input (TTL) Sample enable input (TTL) Sample trigger input (TTL) Analog output (0 to 5V) Video output (VGA) Display 9.4-inch color LCD (Resolution: 640 x 480 dots) Optical connector FC (Standard) Power requirements AC 100 to 120/200 to 240 V, 50/60 Hz, approx. 200 VA Environmental conditions Operating temperature: 5 to +40 °C Storage temperature: -10 to +50 °C Humidity: 80 %RH or less (No condensation) Dimensions and mass Approx. 425(W) x 222(H) x 450(D) mm		Others	Self-wavelength calibration function (using
Wavelength/Level compensation function, label function, help function Built-in FDD 3.5-inch 2HD File format Trace file, program file, measuring conditions file Text file (trace, analysis data, etc.) Graphics file (BMP, TIFF) Internal memory 32 traces, 20 programs Data output Printer Built-in high speed printer Interface Remote control GP-IB (2 ports) TLS control interfaces (TTL) Others Sweep trigger input (TTL) Sample enable input (TTL) Sample trigger input (TTL) Analog output (0 to 5V) Video output (VGA) Display 9.4-inch color LCD (Resolution: 640 x 480 dots) Optical connector FC (Standard) Power requirements AC 100 to 120/200 to 240 V, 50/60 Hz, approx. 200 VA Environmental conditions Operating temperature: 5 to +40 °C Storage temperature: -10 to +50 °C Humidity: 80 %RH or less (No condensation) Dimensions and mass Approx. 425(W) x 222(H) x 450(D) mm			, ,
label function, help function Memory Built-in FDD 3.5-inch 2HD File format Trace file, program file, measuring conditions file Text file (trace, analysis data, etc.) Graphics file (BMP, TIFF) Internal memory 32 traces, 20 programs Data output Printer Built-in high speed printer Remote control GP-IB (2 ports) TLS control interfaces (TTL) Others Sweep trigger input (TTL) Sample enable input (TTL) Sample trigger input (TTL) Analog output (0 to 5V) Video output (VGA) Display 9.4-inch color LCD (Resolution: 640 x 480 dots) Optical connector FC (Standard) Power requirements AC 100 to 120/200 to 240 V, 50/60 Hz, approx. 200 VA Environmental conditions Operating temperature: 5 to +40 °C Storage temperature: -10 to +50 °C Humidity: 80 %RH or less (No condensation) Dimensions and mass Approx. 425(W) x 222(H) x 450(D) mm			
Built-in FDD 3.5-inch 2HD			
File format File format Trace file, program file, measuring conditions file Text file (trace, analysis data, etc.) Graphics file (BMP, TIFF) Internal memory 32 traces, 20 programs Built-in high speed printer Remote control GP-IB (2 ports) TLS control interfaces (TTL) Others Sweep trigger input (TTL) Sample enable input (TTL) Sample trigger input (TTL) Analog output (0 to 5V) Video output (VGA) Display 9.4-inch color LCD (Resolution: 640 x 480 dots) Optical connector FC (Standard) Power requirements AC 100 to 120/200 to 240 V, 50/60 Hz, approx. 200 VA Environmental conditions Operating temperature: 5 to +40 °C Storage temperature: -10 to +50 °C Humidity: 80 %RH or less (No condensation) Dimensions and mass Approx. 425(W) x 222(H) x 450(D) mm	Memory	Built-in FDD	
conditions file Text file (trace, analysis data, etc.) Graphics file (BMP, TIFF) Internal memory 32 traces, 20 programs Data output Printer Built-in high speed printer Interface Remote control Others Sweep trigger input (TTL) Sample enable input (TTL) Sample trigger input (TTL) Analog output (0 to 5V) Video output (VGA) Display 9.4-inch color LCD (Resolution: 640 x 480 dots) Optical connector FC (Standard) Power requirements AC 100 to 120/200 to 240 V, 50/60 Hz, approx. 200 VA Environmental conditions Operating temperature: 5 to +40 °C Storage temperature: -10 to +50 °C Humidity: 80 %RH or less (No condensation) Dimensions and mass Approx. 425(W) x 222(H) x 450(D) mm	,	File format	Trace file, program file, measuring
Graphics file (BMP, TIFF)			
Graphics file (BMP, TIFF)			Text file (trace, analysis data, etc.)
Internal memory 32 traces, 20 programs			
Interface Remote control Others Others Others Sweep trigger input (TTL) Sample enable input (TTL) Sample trigger input (TTL) Analog output (0 to 5V) Video output (VGA) Display 9.4-inch color LCD (Resolution: 640 x 480 dots) Optical connector FC (Standard) Power requirements AC 100 to 120/200 to 240 V, 50/60 Hz, approx. 200 VA Environmental conditions Operating temperature: 5 to +40 °C Storage temperature: -10 to +50 °C Humidity: 80 %RH or less (No condensation) Dimensions and mass Approx. 425(W) x 222(H) x 450(D) mm		Internal memory	
TLS control interfaces (TTL) Others Sweep trigger input (TTL) Sample enable input (TTL) Sample trigger input (TTL) Analog output (0 to 5V) Video output (VGA) Display 9.4-inch color LCD (Resolution: 640 x 480 dots) Optical connector FC (Standard) Power requirements AC 100 to 120/200 to 240 V, 50/60 Hz, approx. 200 VA Environmental conditions Operating temperature: 5 to +40 °C Storage temperature: -10 to +50 °C Humidity: 80 %RH or less (No condensation) Dimensions and mass Approx. 425(W) x 222(H) x 450(D) mm	Data output	Printer	Built-in high speed printer
Others Sweep trigger input (TTL) Sample enable input (TTL) Sample trigger input (TTL) Analog output (0 to 5V) Video output (VGA) Display 9.4-inch color LCD (Resolution: 640 x 480 dots) Optical connector FC (Standard) Power requirements AC 100 to 120/200 to 240 V, 50/60 Hz, approx. 200 VA Environmental conditions Operating temperature: 5 to +40 °C Storage temperature: -10 to +50 °C Humidity: 80 %RH or less (No condensation) Dimensions and mass Approx. 425(W) x 222(H) x 450(D) mm	Interface	Remote control	GP-IB (2 ports)
Sample enable input (TTL) Sample trigger input (TTL) Analog output (0 to 5V) Video output (VGA) Display 9.4-inch color LCD (Resolution: 640 x 480 dots) Optical connector FC (Standard) Power requirements AC 100 to 120/200 to 240 V, 50/60 Hz, approx. 200 VA Environmental conditions Operating temperature: 5 to +40 °C Storage temperature: -10 to +50 °C Humidity: 80 %RH or less (No condensation) Dimensions and mass Approx. 425(W) x 222(H) x 450(D) mm			TLS control interfaces (TTL)
Sample enable input (TTL) Sample trigger input (TTL) Analog output (0 to 5V) Video output (VGA) Display 9.4-inch color LCD (Resolution: 640 x 480 dots) Optical connector FC (Standard) Power requirements AC 100 to 120/200 to 240 V, 50/60 Hz, approx. 200 VA Environmental conditions Operating temperature: 5 to +40 °C Storage temperature: -10 to +50 °C Humidity: 80 %RH or less (No condensation) Dimensions and mass Approx. 425(W) x 222(H) x 450(D) mm		Others	Sweep trigger input (TTL)
Analog output (0 to 5V) Video output (VGA) Display 9.4-inch color LCD (Resolution: 640 x 480 dots) Optical connector FC (Standard) Power requirements AC 100 to 120/200 to 240 V, 50/60 Hz, approx. 200 VA Environmental conditions Operating temperature: 5 to +40 °C Storage temperature: -10 to +50 °C Humidity: 80 %RH or less (No condensation) Dimensions and mass Approx. 425(W) x 222(H) x 450(D) mm			
Analog output (0 to 5V) Video output (VGA) Display 9.4-inch color LCD (Resolution: 640 x 480 dots) Optical connector FC (Standard) Power requirements AC 100 to 120/200 to 240 V, 50/60 Hz, approx. 200 VA Environmental conditions Operating temperature: 5 to +40 °C Storage temperature: -10 to +50 °C Humidity: 80 %RH or less (No condensation) Dimensions and mass Approx. 425(W) x 222(H) x 450(D) mm			Sample trigger input (TTL)
Video output (VGA) Display 9.4-inch color LCD (Resolution: 640 x 480 dots) Optical connector FC (Standard) Power requirements AC 100 to 120/200 to 240 V, 50/60 Hz, approx. 200 VA Environmental conditions Operating temperature: 5 to +40 °C Storage temperature: -10 to +50 °C Humidity: 80 %RH or less (No condensation) Dimensions and mass Approx. 425(W) x 222(H) x 450(D) mm			
Display 9.4-inch color LCD (Resolution: 640 x 480 dots) Optical connector FC (Standard) Power requirements AC 100 to 120/200 to 240 V, 50/60 Hz, approx. 200 VA Environmental conditions Operating temperature: 5 to +40 °C Storage temperature: -10 to +50 °C Humidity: 80 %RH or less (No condensation) Dimensions and mass Approx. 425(W) x 222(H) x 450(D) mm			
(Resolution: 640 x 480 dots) Optical connector FC (Standard) Power requirements AC 100 to 120/200 to 240 V, 50/60 Hz, approx. 200 VA Environmental conditions Operating temperature: 5 to +40 °C Storage temperature: -10 to +50 °C Humidity: 80 %RH or less (No condensation) Dimensions and mass Approx. 425(W) x 222(H) x 450(D) mm	Display		
Optical connector FC (Standard) Power requirements AC 100 to 120/200 to 240 V, 50/60 Hz, approx. 200 VA Environmental conditions Operating temperature: 5 to +40 °C Storage temperature: -10 to +50 °C Humidity: 80 %RH or less (No condensation) Dimensions and mass Approx. 425(W) x 222(H) x 450(D) mm	. ,		(Resolution: 640 x 480 dots)
Power requirements AC 100 to 120/200 to 240 V, 50/60 Hz, approx. 200 VA Environmental conditions Operating temperature: 5 to +40 °C Storage temperature: -10 to +50 °C Humidity: 80 %RH or less (No condensation) Dimensions and mass Approx. 425(W) x 222(H) x 450(D) mm	Optical connector		
approx. 200 VA Environmental conditions Operating temperature: 5 to +40 °C Storage temperature: -10 to +50 °C Humidity: 80 %RH or less (No condensation) Dimensions and mass Approx. 425(W) x 222(H) x 450(D) mm			*
Environmental conditions Operating temperature: 5 to +40 °C Storage temperature: -10 to +50 °C Humidity: 80 %RH or less (No condensation) Dimensions and mass Approx. 425(W) x 222(H) x 450(D) mm			
Storage temperature: -10 to +50 °C Humidity: 80 %RH or less (No condensation) Dimensions and mass Approx. 425(W) x 222(H) x 450(D) mm	Environmental conditions		
Humidity: 80 %RH or less (No condensation) Dimensions and mass Approx. 425(W) x 222(H) x 450(D) mm			
Dimensions and mass Approx. 425(W) x 222(H) x 450(D) mm			
	Dimensions and mass		
, pp. 5%. 55 hg	ari		
			, .pp

- 1) Horizontal scale: wavelength display mode
- 2) Vertical scale: absolute power display mode, resolution: 0.05 nm or more,
- resolution correction: OFF
 3) At 23±3 °C, with 10/125 μm single mode fiber, after 2 hours of warm-up.

Specifications are subject to change without notice.

ANDO ELECTRIC CO., LTD.

19-7, Kamata 4-chome, Ota-ku, Tokyo, 144-0052 Japan Phone: +81(0)3 3733 1151 Fax: +81(0)3 3739 7310

ANDO CORPORATIONHEADQUARTERS: 2021 N. Capitol Avenue, San Jose, CA 95132, U.S.A. Phone: +1 408 941 0100 Fax: +1 408 941 0103 EAST OFFICE: 7617 Standish Place, Rockville, MD 20855, U.S.A. Phone: +1 301 294 3365 Fax: +1 301 294 3359

ANDO EUROPE B.V.

HEADQUARTERS: "Vijverdam", Dalsteindreef 57, 1112XC Diemen, The Netherlands Phone: +31(0)20 698 1441 Fax: +31(0)20 699 8938 NIEDERLASSUNG DEUTSCHLAND: Nymphenburger Straße 119 B, D-80636 München, Germany Phone: +49(0)89 143 8150 Fax: +49(0)89 143 81555

ANDO ELECTRIC SINGAPORE PTE. LTD.

19 Kim Keat Road #05-03, Jumbo Industrial Building, Singapore 328804 Phone: +65 251 1391 Fax: +65 251 1987

ANDO ELECTRIC INC.

7F-1, No. 346 Pei-Ta Road, Hsin Chu, Taiwan Phone: +886 35 28 4168 Fax: +886 35 28 4110